









\$35,941 B312075R0

Best User Age: 5 - 12 yrs
Kid Capacity: 65
Use Zone: 37'-0" x 38'-0"

Fall Height: 7'
ASTM F1487: Complies
ADA: Complies

CPSC: Complies



Double Scoop Slide

Wave Slide 6' c/w Hood

ADA Accessibility Guideline ELEVATED ACCESSIBLE RAMP ACCESSIBLE GROUND TYPES 10 10/5 0 6/3 3/3

360° view

















2 - 5 yrs Best User Age: Kid Capacity:

Use Zone: 41'-1" x 31'- 4"

Fall Height: ASTM F1487:

Complies

ADA: Complies CPSC:

Complies

Double Sided Woodgrain Accessible Step Deck 24" Porthole Panel Bi-Level Ring Climber 4' PlayCounter PlaySeat Accessible Step Deck 12" Steering Wheel Panel Snow-Cone Shop Panel Plastic Tree Branch Peaked Roof Finger Maze Panel Climber 4' PlayCounter Plastisol Tot Arch Bridge with Protective Barriers Handi-Hold Climber 2'

Double Scoop Slide 4' c/w Hood

Perforated Rectangle Lean-To Roof

> Twister Slide Transfer Station 3' c/w Hood 3' - Right

Perforated Square

Lean-To Roof

ADA Accessibility Guideline ELEVATED ACCESSIBLE RAMP ACCESSIBLE GROUND TYPES 5/2





\$30,103 R312077R0

 Best User Age:
 5 - 12 yrs

 Kid Capacity:
 61

 Use Zone:
 44'-4" x 31'-6"

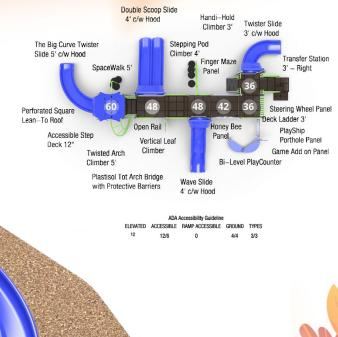
 Fall Height:
 5'

 ASTM F1487:
 Complies

 ADA:
 Complies

CPSC:

Complies







Best User Age: 5 - 12 yrs

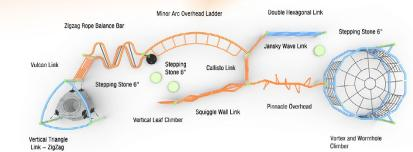
Kid Capacity: 55

Use Zone: 49'-7" x 22'- 1"

Fall Height:

ASTM F1487: **Complies** Complies ADA:

CPSC: Complies







Wave Slide 4' c/w Hood

PlayFort Roof



 Best User Age:
 2 - 5 yrs

 Kid Capacity:
 30

 Use Zone:
 37'-3" x 18'-11"

Fall Height: 4'
ASTM F1487: Complies

ADA: Complies CPSC: Complies

Transfer Station

Twister Slide 3' c/w Hood 2' – Right

Handi-Hold

Handi-Hold Climber 3'

Tower Climber 4'

Steering Wheel on Post

PlayFort Rail Panel

Honey Bee Panel PlayCounter

PlayFort Rail Panel w/ Steering Wheel

Accessible Step Deck 24"

Accessible Step Deck 12"



360° view



3' - Left



 Best User Age:
 5 - 12 yrs

 Kid Capacity:
 43

 Use Zone:
 36'-6" x 34'-9"

 Fall Height:
 7'

 ASTM F1487:
 Complies

ADA: Complies CPSC: Complies



on Post

Wave Slide 5' c/w Hood

Finger Maze Panel
Ice Cream Shop Panel

Tree Branch
Climber 4'
Wiggle Wall 3'

Mineshaft Link 4'

300 Degree Overhead

 ADA Accessibility Guideline

 ELEVATED
 ACCESSIBLE
 RAMP ACCESSIBLE
 GROUND
 TYPES

 10
 9/5
 0
 3/3
 3/3

360° view



Wave Slide 6' c/w Hood

5 - 12 yrs Best User Age: Kid Capacity:

Use Zone: 33'-11" x 29'-0"

Fall Height: ASTM F1487: **Complies** ADA: Complies CPSC: Complies



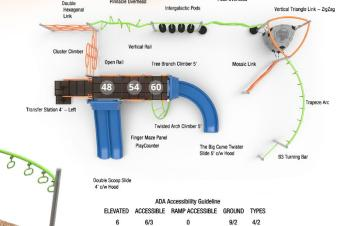
ELEVATED ACCESSIBLE RAMP ACCESSIBLE GROUND TYPES







Best User Age: 5 - 12 yrs
Kid Capacity: 57
Use Zone: 44'-9" x 29'-11"
Fall Height: 9'
ASTM F1487: Complies
ADA: Complies
CPSC: Complies



360° view



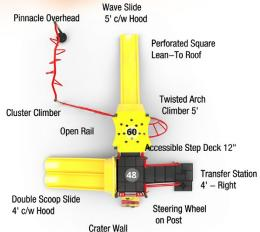
Best User Age: 5 - 12 yrs Kid Capacity: Use Zone: 29'-0" x 32'-3"

Fall Height: ASTM F1487:

ADA:

CPSC:





ADA Accessibility Guideline 2/2

Climber 4'





















Twister Slide 4' c/w Hood



Kid Capacity: 13
Use Zone: 22'-11" x 21'-9"

Fall Height: 4'
ASTM F1487: Complies
ADA: Complies
CPSC: Complies

Perforated Square Lean–To Roof

Crater Wall

Climber 4'

Steering Wheel Panel

Transfer Station
4' – Right

 ADA Accessibility Guideline

 ELEVATED
 ACCESSIBLE
 RAMP ACCESSIBLE
 GROUND
 TYPES

 3
 3/2
 0
 1/1
 1/1

PlayCounter

360°





\$8,335 B312083R0

Best User Age: 2 - 5 yrs Kid Capacity: 16

Use Zone: 21'-4" x 22'-5"

Fall Height: 3'
ASTM F1487: Complies
ADA: Complies
CPSC: Complies

Transfer Station 3' – Left Honey Bee Panel Mini Airplane Panel under Deck Facing

Outwards

Corkscrew Climber 3'

Double Tot Slide 3' c/w Hood

ADA Accessibility Guideline				
ELEVATED	ACCESSIBLE	RAMP ACCESSIBLE	GROUND	TYPES
3	3/2	0	1/1	1/1





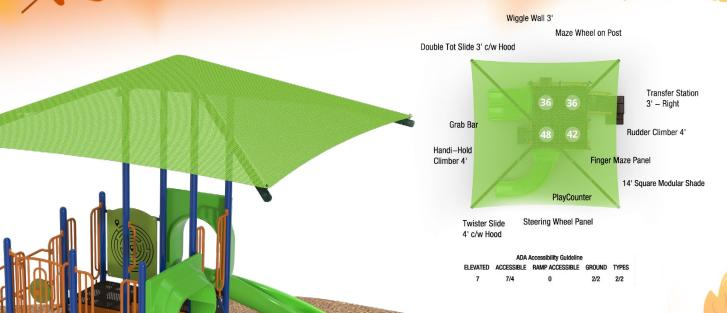




Best User Age: 2 - 5 yrs Kid Capacity: Use Zone:

28'-0" x 26'-4"

Fall Height: ASTM F1487: Complies Complies ADA: CPSC: Complies







\$20,644

Best User Age: 2 - 5 yrs
Kid Capacity: 25

Use Zone: 26'-1" x 30'-10"

Fall Height: 4'
ASTM F1487: Complies
ADA: Complies
CPSC: Complies

PlayFort Counter

Wiggle Wall 4¹

Gear Panel

Honey
Bee Panel

48

42

Handi-Hold
Climber 3¹

Double Tot Slide
3¹ c/w Hood

Transfer Station 3¹ – Left

12' x 9' Modular Shade

Wave Slide 4' c/w Hood

 ADA Accessibility Guideline

 ELEVATED
 ACCESSIBLE
 RAMP ACCESSIBLE
 GROUND
 TYPES

 5
 5/3
 0
 2/2
 2/2



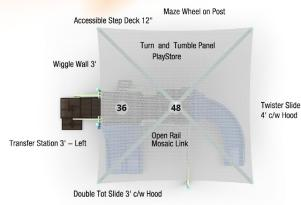


\$22,398

Best User Age: 5 - 12 yrs Kid Capacity: 28

Use Zone: 30'-5" x 22'-9"

Fall Height: 4'
ASTM F1487: Complies
ADA: Complies
CPSC: Complies



12' Square Modular Shade

ELEVATED ACCESSIBLE RAMP ACCESSIBLE GROUND TYPES
5 5/3 0 2/2 2/2

SHADES





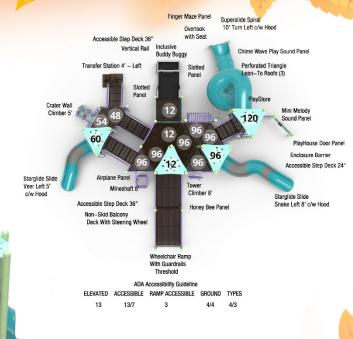


\$75,615

Best User Age: 5 - 12 yrs
Kid Capacity: 96
Use Zone: 51'-0" x 40'-6"
Fall Height: 10'

ASTM F1487: Complies ADA: Complies

CPSC: Complies





\$56,512

Best User Age: 5 - 12 yrs Kid Capacity: 95

Use Zone: 49'-6" x 43'-10"

Fall Height: 7'
ASTM F1487: Complies
ADA: Complies
CPSC: Complies



ELEVATED ACCESSIBLE RAMP ACCESSIBLE GROUND TYPE

14 14/7 3 5/5 4/3







Crunch Bar

Overhead Ladder

Starglide Slide Veer Right 6' c/w Hood

Accessible Step Deck 12"
Stegosaurus Climber 5"

Perforated Triangle Lean—To Roof Maze Wheel on Post



Best User Age: 5 - 12 yrs Kid Capacity: 66

Use Zone: 60'-11" x 44'-3"

Fall Height: 9'
ASTM F1487: Complies
ADA: Complies
CPSC: Complies

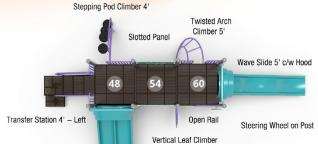






Best User Age: 5 - 12 yrs
Kid Capacity: 30
Use Zone: 39'-5" x 29'-6"
Fall Height: 5'

ASTM F1487: Complies
ADA: Complies
CPSC: Complies



Slotted Panel

PlayCounter

4' c/w Hood

Double Scoop Slide

 $\begin{array}{c|cccc} & ADA \ Accessibility \ Guideline \\ \hline \textbf{ELEVATED} & ACCESSIBLE & RAMP \ ACCESSIBLE & GROUND & TYPES \\ \hline 5 & 5/3 & 0 & 2/2 & 2/2 \\ \end{array}$









Only \$687 PB100-G-PT **Traditional Bench**

6' Seat - Painted Frame -



Only \$1,395 SFHR6-AL **Oxford Series**

> Square Frame 6' Horizontal plastic & aluminum bench



Only \$1,416 SV6-AL **Superior Series**

6' Superior Aluminum Bench with Back - Vertical Slat



Only \$1,115 TCOO1-AL **Aluminum Slat Litter** Receptacle

34G slat litter receptacle c/w lid, liner and lanyard Desc.:



Only \$913 TC006-G-AL **Aluminum Litter** Receptacle

34G large hole perf. round litter recepticle c/w lid, liner & lanyard



ISTA FURNISHINGS





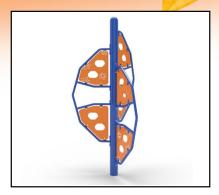
MT236 Only \$885 Skateboard Rider

User Age: 2 - 12 yrs
Use Zone: 16'-9" x 14'-11"



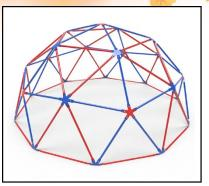
TE093
Junior Climber

User Age: 2 - 5 yrs Use Zone: 18'-2" x 12'-3"



TEO91 Only \$2,566 Leaf Climber 3

ser Age: 5 - 12 yrs se Zone: 16'-2" x 15'-7"



TEO38 Only \$3,499 Space Pod Dome Climber

User Age: 5 - 12 yr Use Zone: 17' x 15



sw320/321 **Only\$ 3,340 Traditional Swing**

Main 8' (2438mm) single bay Heavy Duty Swing, extend the size of your swing using extra bays with SW321 c/w 2 belts & 2 baby seats



TE052 Only \$6,072 3 Way Lava Rock Climber

User Age: 5 - 12 yrs
Use Zone: 20'-4" x 21'-6"

Experience the thrill of climbing to new heights with our 3 Way Lava Rock Climber. This innovative playground feature combines three separate rock climbers into one exciting challenge. Climb, crawl, and scramble your way to the top, all while enjoying the cool, realistic look of lava rock. Designed for maximum fun and safety, this rock climber is sure to be a hit with kids of all ages.



Your Local Commercial Playground Dealer:



Swartz Associates.

813-949-2288 - Main Office

239-597-9500 - Southwest Florida

954-903-4650 - Southeast Florida

407-412-6156 - Orlando Area

770-551-8884 - Georgia

www.parkplayusa.com mail@parkplayusa.com









All equipment is shipped un-assembled, assembly required.

WARNING: PLAYGROUND PRODUCTS

Installation over a hard surface such as concrete, asphalt, or packed earth may result in serious injury or death from falls.